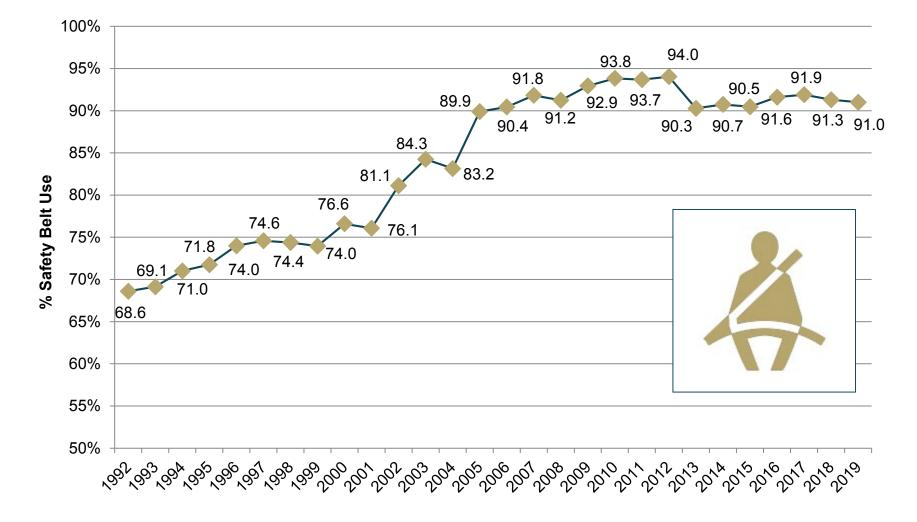
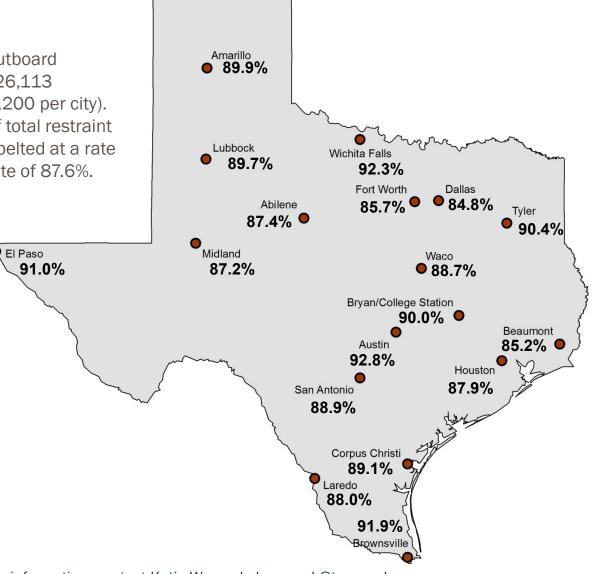
## Statewide 2019 Safety Belt Use Rates



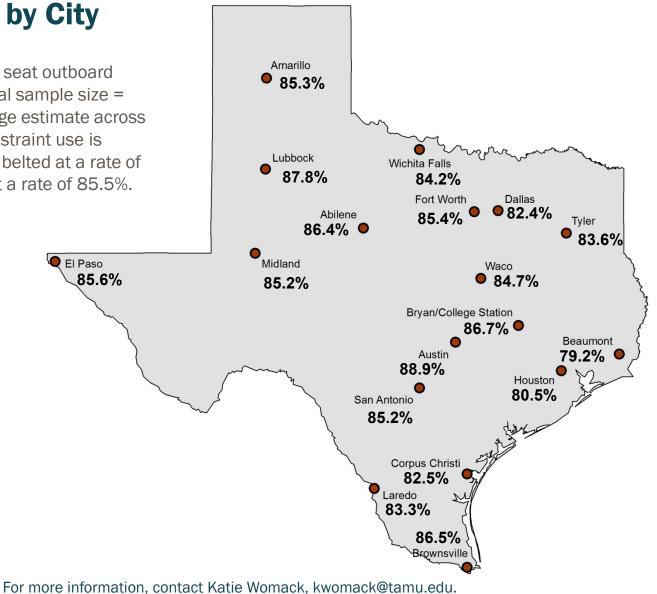
### **Texas 2019 Safety Belt Use by City**

Use is for driver and front seat outboard passenger. Total sample size = 26,113 occupants in 21,600 vehicles (1,200 per city). Average estimate across cities of total restraint use is 89.0%. Drivers were seat belted at a rate of 89.2% and passengers at a rate of 87.6%.



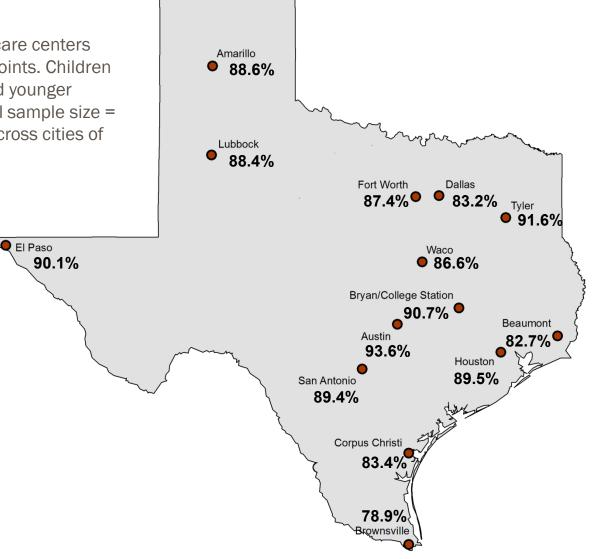
# Texas 2019 Nighttime -Safety Belt Use by City

Use is for driver and front seat outboard passenger combined. Total sample size = 22,763 occupants. Average estimate across cities of total nighttime restraint use is 84.6%. Drivers were seat belted at a rate of 84.4% and passengers at a rate of 85.5%.



#### 2019 Child Restraint Use in 14 Texas Cities

Surveys conducted at child care centers and shopping center entry points. Children estimated as 4 years old and younger included in the sample. Total sample size = 13,853. Average estimate across cities of total restraint use is 87.5%.



## 2019 School-Age Child Restraint Use in 18 Texas Cities

Surveys conducted in or near school zones in four quadrants in each city, with a quota sample of a minimum of 500 vehicles/city. Total sample size = 11,581. Children estimated as 5-16 years old included in the sample. Average percent use across all cities = 56.9%.

